Plant Cell Biotechnology and Molecular Biology



Volume 25, Issue 11-12, Page 124-136, 2024; Article no.PCBMB.12407 ISSN: 0972-2025

Harnessing Genomic Resources and Molecular Breeding Techniques for Advancing Crop Resilience and Productivity

Ravikant Soni ^{a++}, Mohd Ashaq ^{b#*}, P. Manjunath ^{c##}, Ashoka, P. ^{d†}, Shivam Kumar Pandey ^{e‡}, Suraj R. Hosur ^{f^}, Reemashree Das ^{g##}, Juman Das ^{h##}, Ritik Raj ^{i‡} and Bal veer Singh ^{j#^}

^a Department of Genetics and Plant Breeding, Dr. B.R. Ambedkar University of Social Sciences, Mhow Indore, M.P., India.

^b Department of Botany, Govt Degree College Thannamandi, District Rajouri, Jammu and Kashmir -185212, India.

^c Department of Genetics and Plant Breeding, College of Agriculture, Iroisemba, Central Agricultural University, Imphal, Manipur – 795004, India.

^d Department of Agronomy, College of Agriculture (UASD) Hanumanmatti(p) Ranebennur(tq), Haveri (District)– 581 115, Karanataka State, India.

e Rashtriya Raksha University, India.

^f College of Forestry, Sirsi UAS Dharwad, Karnataka, India.

^g Department of Horticulture, Assam Agricultural University, India.

^h Department of Fruit Science, College of Horticulture and Forestry, Central Agricultural University, Pasighat, Arunachal Pradesh, India.

ⁱ Department of Botany, Plant Physiology and Biochemistry (BPP&BC), Dr. Rajendra Prasad Central Agricultural University, Pusa, Bihar Pincode:848125, India.

^j Department of Agronomy, Chandra Shekhar Azad University of Agriculture and Technology Kanpur, India.

Article Information

DOI: https://doi.org/10.56557/pcbmb/2024/v25i11-128905

Open Peer Review History:

This journal follows the Advanced Open Peer Review policy. Identity of the Reviewers, Editor(s) and additional Reviewers, peer review comments, different versions of the manuscript, comments of the editors, etc are available here: https://prh.ikprress.org/review-history/12407

Cite as: Soni, Ravikant, Mohd Ashaq, P. Manjunath, Ashoka, P., Shivam Kumar Pandey, Suraj R. Hosur, Reemashree Das, Juman Das, Ritik Raj, and Bal veer Singh. 2024. "Harnessing Genomic Resources and Molecular Breeding Techniques for Advancing Crop Resilience and Productivity". PLANT CELL BIOTECHNOLOGY AND MOLECULAR BIOLOGY 25 (11-12):124-36. https://doi.org/10.56557/pcbmb/2024/v25i11-128905.

⁺⁺ Ph.D. Research Scholar;

[#]Associate Professor & Head;

[†] Professor and Head;

[‡] Research Scholar;

[^]Assistant Professor;

^{##} PhD scholar;

[#] Teaching Associate;

^{*}Corresponding author: E-mail: ashaqraza@gmail.com;

Soni et al.; Plant Cell Biotech. Mol. Biol., vol. 25, no. 11-12, pp. 124-136, 2024; Article no.PCBMB.12407

Review Article

Received: 28/07/2024 Accepted: 02/10/2024 Published: 19/10/2024

ABSTRACT

Crop improvement and adaptation are critical to ensure global food security in the face of climate change, population growth, and resource limitations. Exploiting genomic resources and molecular breeding techniques offers immense potential to accelerate the development of resilient, highyielding crop varieties. This review provides an overview of the current state and future prospects of leveraging genomics and molecular breeding for crop improvement, with a focus on major food crops. We discuss key genomic resources such as reference genomes, transcriptomes, and pangenomes, as well as powerful molecular breeding approaches like marker-assisted selection, genomic selection, and genome editing. Integrating these tools into crop breeding pipelines can greatly enhance the precision and efficiency of developing improved varieties with desirable traits such as abiotic stress tolerance, disease resistance, and enhanced nutritional quality. We also highlight successful examples of applying these techniques in crops like rice, wheat, maize, and legumes. Furthermore, we explore the role of big data, machine learning, and systems biology in extracting actionable insights from the vast genomic data being generated. Finally, we discuss the challenges and opportunities in translating genomic discoveries into improved crop varieties, emphasizing the need for multidisciplinary collaborations, capacity building, and public-private partnerships. Harnessing the power of genomics and molecular breeding will be pivotal in developing climate-resilient crops to feed the growing global population sustainably.

Keywords: Crop improvement; genomic resources; molecular breeding; climate resilience; food security.

1. INTRODUCTION

The global population is projected to reach 9.7 billion by 2050, necessitating a substantial increase in food production to ensure food security [1]. However, this challenge is compounded by the impacts of climate change, which are causing increased frequency and severity of droughts, floods, and extreme temperatures, leading to significant crop yield losses [2]. Additionally, the availability of arable land and water resources is declining due to urbanization, soil degradation, and competition from non-agricultural sectors [3]. In this context, developing climate-resilient, high-yielding crop varieties that can thrive under adverse conditions is crucial to meet the growing food demand sustainably.

Conventional crop breeding, which relies on phenotypic selection and crosses between elite lines, has been instrumental in developing improved varieties over the past century. However, this approach is time-consuming, labour-intensive, and often limited by the available genetic diversity in breeding populations [4]. The advent of genomics and molecular breeding techniques has opened up new avenues for accelerating crop improvement by providing breeders with powerful tools to dissect complex traits, identify favorable alleles, and introgress them into elite backgrounds precisely and efficiently [5].

2. GENOMIC RESOURCES FOR CROP IMPROVEMENT

2.1 Reference and Pan-Genomes

High-quality reference genomes are the foundation for genomics-assisted crop improvement. They provide a comprehensive map of the genome, enabling the identification of genes, regulatory elements, and molecular markers associated with agronomic traits [6]. In the past decade, rapid advances in sequencing technologies and bioinformatics have facilitated the assembly of reference genomes for many major crops, including rice [7], wheat [8], maize [9], soybean [10], and tomato [11]. These reference genomes have greatly accelerated gene discovery, functional characterization, and molecular marker development in these crops.

However, reference genomes alone may not capture the full extent of genetic diversity present in a crop species, as they are typically derived from a single genotype. To address this limitation, pan-genomes, which represent the complete set of genes and genetic variants in a species, are being developed for many crops Pan-genomes [12]. provide а more comprehensive view of the genetic diversity and enable the identification of rare alleles that may be absent in the reference genomes but could be valuable for crop improvement [13].

Table 1. Selected reference genomes and
pan-genomes of major crops

Сгор	Reference Genome	Pan- genome
Rice (Oryza sativa)	[7]	[14]
Wheat (Triticum aestivum)	[8]	[15]
Maize (Zea mays)	[9]	[16]
Soybean (Glycine max)	[10]	[17]
Tomato (<i>Solanum</i> <i>lycopersicum</i>)	[11]	[18]

2.2 Transcriptomes and Epigenomes

While reference genomes provide the blueprint of the genetic makeup of a species, transcriptomes and epigenomes offer insights into the functional genome. aspects of the Transcriptomes represent the complete set of RNA transcripts in a cell or tissue under specific conditions, and they provide information on gene expression patterns, alternative splicing, and non-coding RNAs [19]. Transcriptome profiling using RNAsequencing (RNA-seq) has been widely used to identify differentially expressed genes and regulatory networks underlvina various agronomic traits in crops [20].

Epigenomes, on the other hand, refer to the chemical modifications of DNA and histone proteins that regulate gene expression without altering the DNA sequence [21]. Epigenetic modifications such as DNA methylation and histone modifications play crucial roles in plant development, stress response, and adaptation [22]. Epigenome profiling techniques like bisulfite sequencing and chromatin immunoprecipitation sequencing (ChIP-seq) have been used to map epigenetic landscapes in crops and identify epigenetic regulators of agronomic traits [23].

2.3 Molecular Markers

Molecular markers are DNA sequences that exhibit polymorphisms between individuals and can be used to track the inheritance of specific genomic regions. They are essential tools for mapping quantitative trait loci (QTLs), markerassisted selection, and genomic selection in crop breeding [24]. Various types of molecular markers, such as simple sequence repeats (SSRs), single nucleotide polymorphisms (SNPs), and insertion-deletion polymorphisms (InDels), have been developed and utilized in crop improvement [25].

SNPs are the most abundant and widely used molecular markers due to their high density. and reproducibility, amenability to hiahthroughput genotyping platforms [26]. SNP arrays and genotyping-by-sequencing (GBS) have enabled the discovery of millions of SNPs in crops, facilitating high- resolution genetic mapping and aenomic selection [27]. Additionally, functional markers, which are derived from polymorphisms in genes or regulatory elements, have been developed for many agronomic traits and are particularly useful for marker-assisted selection [28].

3. MOLECULAR BREEDING APPROACHES

3.1 Marker-Assisted Selection

Marker-assisted selection (MAS) is a breeding approach that uses molecular markers to select for desirable alleles or traits in breeding populations. MAS can greatly enhance the efficiency and precision of breeding by enabling the selection of genotypes based on their genetic makeup rather than solely on their phenotype [29]. This is particularly useful for traits that are difficult or expensive to phenotype, such as root traits or disease resistance.

MAS has been successfully applied in many crops to improve a wide range of traits, including yield, quality, stress tolerance, and disease resistance [30]. For example, in rice, MAS has been used to introgress genes for resistance to bacterial blight [31], submergence tolerance [32], and high grain zinc content [33] into elite varieties. In maize, MAS has been employed to improve resistance to ear rot [34] and enhance yield under drought conditions [35].

However, MAS is most effective for traits controlled by a few major genes with large effects. For complex traits governed by many genes with small effects, such as yield and abiotic stress tolerance, MAS may have limited success [36]. In such cases, genomic selection, which considers the effects of all markers across the genome, may be more effective. Soni et al.; Plant Cell Biotech. Mol. Biol., vol. 25, no. 11-12, pp. 124-136, 2024; Article no.PCBMB.12407

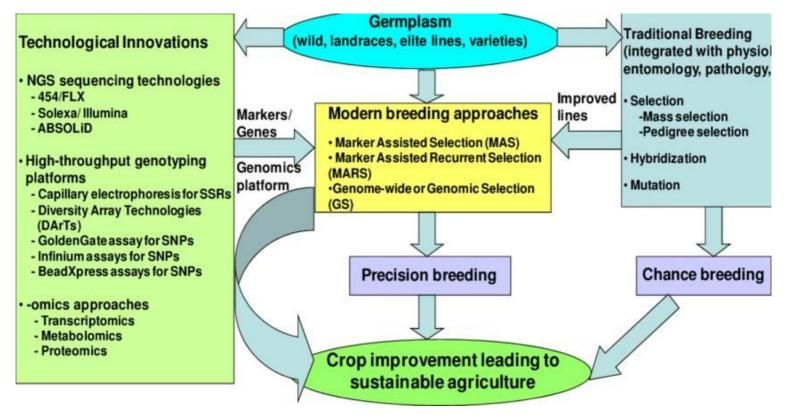


Fig. 1. Schematic representation of genomic resources for crop improvement

Marker Type	Characteristics	Applications
Simple Sequence Repeats (SSRs)	 Tandem repeats of short DNA sequences- Highly polymorphic- Codominant 	- Genetic diversity analysis- Linkage mapping- Marker-assisted selection
Single Nucleotide Polymorphisms (SNPs)	 Single nucleotide variations- Abundant and widespread- Amenable to high- throughput genotyping 	 Genetic diversity analysis- Linkage mapping- Genome-wide association studies- Genomic selection
Insertion-Deletion Polymorphisms (InDels)	 Insertions or deletions of DNA segments- More polymorphic than SNPs- Easy to genotype 	- Genetic diversity analysis- Linkage mapping- Marker-assisted selection
Functional Markers	 Derived from polymorphisms in genes or regulatory elements- Directly linked to traits of interest 	- Marker-assisted selection- Functional characterization of genes

Table 2. Common types of molecular markers used in crop improvement

3.2 Genomic Selection

Genomic selection (GS) is a breeding approach that uses genome-wide markers to predict the breeding values of individuals based on their genotypes [37]. Unlike MAS, which focuses on a few major QTLs, GS considers the cumulative effects of all markers across the genome, making it more suitable for complex traits. GS involves training a prediction model using a reference population that has been genotyped and phenotyped, and then using the model to predict the breeding values of selection candidates based on their genotypes alone [38].

GS has shown great promise in accelerating the breeding cycle and increasing genetic gain in crops. In maize, GS has been used to improve yield, drought tolerance, and disease resistance [39]. In wheat, GS has been applied to enhance grain yield, protein content, and resistance to fusarium head blight [40]. GS has also been successfully implemented in other crops such as rice [41], soybean [42], and potato [43].

However, the success of GS depends on several factors, including the size and diversity of the training population, the heritability of the trait, the marker density, and the statistical model used [44]. Additionally, GS requires a substantial investment in genotyping and phenotyping, which may limit its adoption in resource-limited breeding programs.

3.3 Genome Editing

Genome editing is a revolutionary technology that enables the precise modification of DNA

sequences at targeted locations in the genome. It involves the use of programmable nucleases, zinc finger nucleases (ZFNs), such as transcription activator-like effector nucleases (TALENs), and clustered regularly interspaced palindromic repeats (CRISPR)/Cas short systems, to create targeted double-strand breaks in the DNA, which are then repaired by the cell's endogenous repair mechanisms [45]. Βv harnessing these mechanisms, genome editing can be used to introduce precise changes, such as gene knockouts, insertions, or replacements, in the genome.

Genome editing has immense potential for crop improvement, as it allows the rapid and precise modification of genes controlling agronomic traits. In rice, CRISPR/Cas9 has been used to enhance resistance to bacterial blight [46], improve grain yield [47], and increase the accumulation of health-promoting compounds [48]. In wheat, genome editing has been employed to improve resistance to powdery mildew [49] and increase grain size and weight [50]. Genome editing has also been successfully applied in other crops such as maize [51], soybean [52], and tomato [53].

One of the advantages of genome editing is that it can create targeted modifications without introducing foreign DNA, which may facilitate the regulatory approval and public acceptance of edited crops [54]. However, the application of genome editing in crop improvement is still in its early stages, and further research is needed to optimize the efficiency and specificity of the technology and assess the safety and environmental impact of edited crops. Soni et al.; Plant Cell Biotech. Mol. Biol., vol. 25, no. 11-12, pp. 124-136, 2024; Article no.PCBMB.12407

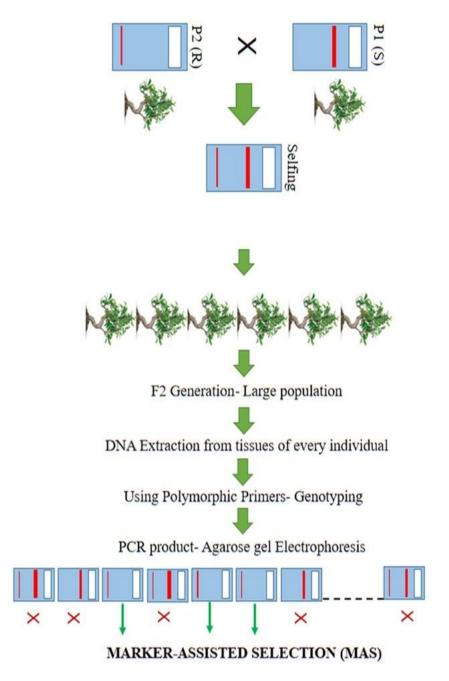




Table 3. Examples of genome editing applications in crop improvement

Сгор	Trait	Gene Target	Editing Tool	Reference
Rice (Oryza sativa)	Bacterial blight resistance	OsSWEET13	CRISPR/Cas9	[46]
Rice (Oryza sativa)	Grain yield	Gn1a, DEP1, GS3	CRISPR/Cas9	[47]
Wheat (Triticum aestivum)	Powdery mildew resistance	TaMLO	TALEN	[49]
Maize (Zea mays)	Drought tolerance	ARGOS8	CRISPR/Cas9	[51]
Soybean (<i>Glycine max</i>)	Oil content	FAD2-1A, FAD2-1B	TALEN	[52]
Tomato (<i>Solanum</i> <i>lycopersicum</i>)	Fruit shelf life	RIN	CRISPR/Cas9	[53]

4. INTEGRATING GENOMIC TOOLS FOR CROP IMPROVEMENT

Integrating genomic resources and molecular breeding approaches can greatly enhance the efficiency and precision of crop improvement. For example, high-density SNP markers derived from reference genomes can be used for genomewide association studies (GWAS) to identify QTLs associated with agronomic traits [55]. These QTLs can then be introgressed into elite lines using MAS or GS. Additionally, candidate genes underlying the QTLs can be identified using transcriptome and epigenome profiling, and their functions can be validated using genome editing [56].

Systems biology approaches, which integrate biological levels data multiple of (e.g., genomics. transcriptomics, proteomics, and metabolomics) to understand complex traits, are also becoming increasingly important in crop improvement [57]. By combining these multiomics data with phenotypic and environmental data, systems biology can help elucidate the molecular networks and pathways underlying agronomic traits and identify key regulators that can be targeted for crop improvement [58].

Machine learning and big data analytics are also playing a growing role in leveraging the vast amounts of genomic and phenotypic data generated in crop research. Machine learning algorithms can be used to predict complex traits from high-dimensional genomic data, identify novel gene-trait associations, and optimize breeding strategies [59]. Big data platforms, such Genomic Open-source Breeding as the informatics initiative (GOBii) [60] and the Integrated Breeding Platform (IBP) [61], are enabling the integration, management, and analysis of large-scale genomic and phenotypic data for crop improvement.

5. SUCCESSFUL APPLICATIONS IN CROP IMPROVEMENT

The integration of genomic resources and molecular breeding has led to numerous successful applications in crop improvement. Here, we highlight a few examples:

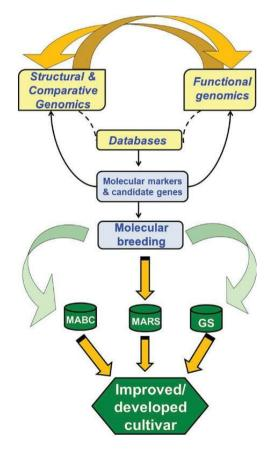


Fig. 3. Integrating genomic tools for crop improvement

Crop	Trait	Approach	Outcome	Reference
Rice (Oryza sativa)	Submergence tolerance	MAS	Development of submergence-tolerant varieties (e.g., Swarna-Sub1, IR64-Sub1)	[32,62]
Maize (<i>Zea mays</i>)	Drought tolerance	GS	Development of drought- tolerant maize varieties for sub-Saharan Africa	[63,64]
Wheat (<i>Triticum</i> aestivum)	Fusarium head blight resistance	QTL mapping, MAS, GS	Development of FHB- resistant wheat varieties	[65,66]
Soybean (<i>Glycine max</i>)	Soybean cyst nematode resistance	GWAS, MAS	Identification and introgression of QTLs for SCN resistance	[67,68]
Tomato (Solanum lycopersicum)	Bacterial spot resistance	GWAS, MAS	Identification and introgression of QTLs for bacterial spot resistance	[69,70]

Table 4. Examples of successful applications of genomics and molecular breeding in crop improvement

5.1 Submergence-Tolerant Rice

Submergence stress is a major constraint to rice production in flood-prone areas, causing significant yield losses. Using MAS, the *SUB1A* gene, which confers submergence tolerance, was introgressed into popular rice varieties, resulting in the development of submergencetolerant varieties such as Swarna-Sub1 and IR64-Sub1 [32]. These varieties have been widely adopted by farmers in South and Southeast Asia, leading to increased yields and improved food security in flood-prone regions [62].

5.2 Drought-Tolerant Maize

Drought is a major abiotic stress limiting maize production globally. Using GS, the International Maize and Wheat Improvement Center (CIMMYT) developed drought-tolerant maize varieties that exhibit improved yield under waterlimite d conditions [63]. These varieties were developed by training genomic prediction models using data from managed stress trials and then selecting the best-performing lines based on their predicted breeding values. The drought-tolerant maize varieties have been widely adopted in sub-Saharan Africa, leading to significant yield gains and improved livelihoods for smallholder farmers [64].

5.3 Disease-Resistant Wheat

Fusarium head blight (FHB) is a devastating fungal disease of wheat that causes significant yield and quality losses. Using a combination of

QTL mapping, MAS, and GS, researchers have developed wheat varieties with improved resistance to FHB [65]. These varieties were developed by pyramiding multiple QTLs for FHB resistance from diverse sources and selecting lines with favorable allele combinations using genome-wide markers. The FHB-resistant wheat varieties have been released in several countries and are helping to mitigate the impact of the disease on wheat production [66].

6. CHALLENGES AND FUTURE PERSPECTIVES

Despite the significant advances in genomics and molecular breeding, several challenges remain in translating these technologies into improved crop varieties. One of the major challenges is the high cost and technical expertise required for generating and analyzing large-scale genomic data [71]. This is particularly true for many developing countries, where limited resources and infrastructure hinder the adoption of genomic tools in crop breeding programs.

Another challenge is the need for efficient phenotyping platforms to complement the highthroughput genotyping capabilities. Phenotyping is often the bottleneck in genomics-assisted breeding, as it is time-consuming, laborintensive, and influenced by environmental factors [72]. The development of hiahthroughput, cost-effective phenotyping technologies, such as remote sensing, robotics, and machine vision, is crucial to fully harness the potential of genomics in crop improvement [73].

 Table 5. Key challenges and opportunities for exploiting genomic resources and molecular

 breeding in crop improvement

Challenges	Opportunities
High cost and technical expertise required for generating and analyzing genomic data	Decreasing costs and increasing accessibility of sequencing and genotyping technologies
Need for efficient phenotyping platforms to complement high-throughput genotyping	Development of high-throughput, cost-effective phenotyping technologies (e.g., remote sensing, robotics, machine vision)
Integration of genomic data with environmental and management data	Establishment of multi-environment testing networks and use of advanced statistical models and crop simulation models
Capacity building and knowledge transfer, particularly in developing countries	Investments in training programs, infrastructure development, and partnerships between research institutions, breeding companies, and extension services
Translation of genomic discoveries into improved crop varieties	Integration of genomics with emerging technologies (e.g., genome editing, high-throughput phenotyping, artificial intelligence)

Integrating genomic data with environmental and management data is also essential to develop crop varieties that are adapted to specific agroecological conditions and farming systems. This requires the establishment of multi-environment testing networks and the use of advanced statistical models that can account for genotypeby-environment interactions [74]. Additionally, the incorporation of crop simulation models and weather data can help predict the performance of genotypes under future climate scenarios and guide breeding decisions [75].

Capacity building and knowledge transfer are also critical to ensure that the benefits of genomics and molecular breeding reach smallholder farmers in developing countries. This requires investments in training programs, infrastructure development, and partnerships between research institutions, breeding and extension services [76]. companies. Participatory breeding approaches, which involve farmers in the selection and evaluation of breeding lines, can also help ensure that the developed varieties meet the needs and preferences of local communities [77].

7. CONCLUSION

Exploiting genomic resources and molecular breeding is crucial for developing climateresilient, high-yielding crop varieties to feed the growing global population. Reference genomes, transcriptomes, and epigenomes provide a wealth of information on the genetic makeup and functional aspects of crop genomes, enabling the identification of genes and molecular markers associated with agronomic traits. Molecular breeding approaches, such as MAS, GS, and genome editing, allow the precise and efficient introgression of desirable alleles into elite breeding lines. The integration of these tools with systems biology, big data analytics, and highthroughput phenotyping can further accelerate crop improvement and help develop varieties adapted to specific agro-ecological conditions. However, realizing the full potential of genomics and molecular breeding requires addressing challenges related to cost. infrastructure, capacity building, and knowledge transfer. public-private International collaborations, partnerships, and investments in research and development are essential to ensure that the benefits of these technologies reach smallholder farmers and contribute to global food security.

DISCLAIMER (ARTIFICIAL INTELLIGENCE)

Author(s) hereby declare that NO generative AI technologies such as Large Language Models (ChatGPT, COPILOT, etc) and text-to-image generators have been used during writing or editing of this manuscript.

COMPETING INTERESTS

Author has declared that no competing interests exist.

REFERENCES

- 1. United Nations. World Population Prospects 2019: Highlights. United Nations, Department of Economic and Social Affairs, Population Division; 2019.
- 2. IPCC. Climate Change 2014: Impacts, Adaptation, and Vulnerability. Part A: Global and Sectoral Aspects. Contribution of Working Group II to the Fifth Assessment Report of the

Intergovernmental Panel on Climate Change. Cambridge University Press; 2014.

- 3. FAO. The future of food and agriculture Trends and challenges. Food and Agriculture Organization of the United Nations; 2017.
- 4. Tester M, Langridge P. Breeding technologies to increase crop production in a changing world. Science. 2010;327 (5967):818-822.
- Varshney RK, Nayak SN, May GD, Jackson SA. Next-generation sequencing technologies and their implications for crop genetics and breeding. Trends in Biotechnology. 2009;27(9):522-530.
- Tang H, Sezen U, Paterson AH. Domestication and plant genomes. Current Opinion in Plant Biology. 2010;13(2):160-166.
- 7. International Rice Genome Sequencing Project. The map-based sequence of the rice genome. Nature. 2005;436(7052):793-800.
- 8. International Wheat Genome Sequencing Consortium. Shifting the limits in wheat research and breeding using a fully annotated reference genome. Science. 2018;361(6403):eaar7191.
- 9. Schnable PS, Ware D, Fulton RS, Stein JC, Wei F, Pasternak S, Wilson RK. The B73 maize genome: complexity, diversity, and dynamics. Science. 2009;326(5956): 1112-1115.
- Schmutz J, Cannon SB, Schlueter J, Ma J, Mitros T, Nelson W, Jackson SA. Genome sequence of the palaeopolyploid soybean. Nature. 2010;463(7278):178-183.
- 11. Sato S, Tabata S, Hirakawa H, Asamizu E, Shirasawa K, Isobe S, Gianese G. The tomato genome sequence provides insights into fleshy fruit evolution. Nature. 2012;485(7400):635-641.
- 12. Golicz AA, Batley J, Edwards D. Towards plant pangenomics. Plant Biotechnology Journal. 2016;14(4):1099-1105.
- Tao Y, Zhao X, Mace E, Henry R, Jordan D. Exploring and exploiting pan-genomics for crop improvement. Molecular Plant. 2019;12(2):156-169.
- Zhao Q, Feng Q, Lu H, Li Y, Wang A, Tian Q, Huang X. Pan-genome analysis highlights the extent of genomic variation in cultivated and wild rice. Nature Genetics. 2018;50(2):278-284.
- 15. Montenegro JD, Golicz AA, Bayer PE, Hurgobin B, Lee H, Chan CKK, Edwards

D. The pangenome of hexaploid bread wheat. The Plant Journal. 2017;90(5): 1007-1013.

- Hirsch CN, Foerster JM, Johnson JM, Sekhon RS, Muttoni G, Vaillancourt B, Buell CR. Insights into the maize pangenome and pan-transcriptome. The Plant Cell. 2014;26(1):121-135.
- Li YH, Zhou G, Ma J, Jiang W, Jin LG, Zhang Z, Tian H. De novo assembly of soybean wild relatives for pan-genome analysis of diversity and agronomic traits. Nature Biotechnology. 2014;32(10):1045-1052.
- Gao L, Gonda I, Sun H, Ma Q, Bao K, Tieman DM, Fei Z. The tomato pangenome uncovers new genes and a rare allele regulating fruit flavor. Nature Genetics. 2019;51(6):1044-1051.
- Wang Z, Gerstein M, Snyder M. RNA-Seq: A revolutionary tool for transcriptomics. Nature Reviews Genetics. 2009;10(1):57-63.
- 20. Fang Y, Xie K, Xiong L. Conserved miR164-targeted NAC genes negatively regulate drought resistance in rice. Journal of Experimental Botany. 2014;65(8):2119-2135.
- 21. Law JA, Jacobsen SE. Establishing, maintaining and modifying DNA methylation patterns in plants and animals. Nature Reviews Genetics. 2010;11(3):204-220.
- 22. Shafiq S, Li J, Sun Q. Functions of plants long non-coding RNAs. Biochimica et Biophysica Acta (BBA)-Gene Regulatory Mechanisms. 2016;1859(1): 155-162.
- 23. Eichten SR, Schmitz RJ, Springer NM. Epigenetics: Beyond chromatin modifications and complex genetic regulation. Plant Physiology. 2014;165(3):933-947.
- Collard BC, Mackill DJ. Marker-assisted selection: an approach for precision plant breeding in the twenty-first century. Philosophical Transactions of the Royal Society B: Biological Sciences. 2008; 363(1491):557-572.
- 25. Mammadov J, Aggarwal R, Buyyarapu R, Kumpatla S. SNP markers and their impact on plant breeding. International Journal of Plant Genomics. 2012;728398.
- 26. Rafalski A. Applications of single nucleotide polymorphisms in crop genetics. Current Opinion in Plant Biology. 2002; 5(2):94-100.

- 27. Thomson, MJ. High-throughput SNP genotyping to accelerate crop improvement. Plant Breeding and Biotechnology. 2014;2(3):195-212.
- Andersen JR, Lübberstedt T. Functional markers in plants. Trends in Plant Science. 2003;8(11): 554-560.
- 29. Ribaut JM, Ragot M. Marker-assisted selection to improve drought adaptation in maize: The backcross approach, perspectives, limitations, and alternatives. Journal of Experimental Botany. 2007; 58(2):351-360.
- 30. Xu Y, Crouch JH. Marker-assisted selection in plant breeding: from publications to practice. Crop Science. 2008;48(2):391-407.
- Huang S, Wang H, Liu Y, Hou X, Zhu Y, Zhu H. MAS-based pyramiding of major bacterial blight resistance genes in rice cultivar Y58S. Rice Science. 2022;29(1): 44-55.
- Xu K, Xu X, Fukao T, Canlas P, Maghirang-Rodriguez R, Heuer S, Mackill DJ. Sub1A is an ethylene-response-factorlike gene that confers submergence tolerance to rice. Nature. 2006;442(7103): 705-708.
- 33. Yadav S, Singh UM, Naik SM, Venkateshwarlu C, Ramayya PJ, Raman KA, Kumar A. Molecular mapping of QTLs associated with plant and grain zinc concentration in rice (*Oryza sativa L.*) using GBS approach. Indian Journal of Genetics and Plant Breeding. 2017;77(2): 251-256.
- Ali ML, Taylor JH, Jie L, Sun G, William M, Kasha KJ, Pauls KP. Molecular mapping of QTLs for resistance to Gibberella ear rot, in corn, caused by Fusarium graminearum. Genome. 2005;48(3):521-533.
- Ribaut JM, Jiang C, Gonzalez-de-Leon D, 35. Edmeades GO, Hoisington DA. Identification of quantitative trait loci under drought conditions in tropical maize. 2. Yield components and marker-assisted selection strategies. Theoretical and Applied Genetics. 1997;94(6-7):887-896.
- 36. Bernardo R. Molecular markers and selection for complex traits in plants: learning from the last 20 years. Crop Science. 2008;48(5):1649-1664.
- Meuwissen TH, Hayes BJ, Goddard ME. Prediction of total genetic value using genome-wide dense marker maps. Genetics. 2001;157(4):1819-1829.

- Heffner EL, Sorrells ME, Jannink JL. Genomic selection for crop improvement. Crop Science. 2009;49(1):1-12.
- Beyene Y, Semagn K, Mugo S, Tarekegne A, Babu R, Meisel B, Prasanna BM. Genetic gains in grain yield through genomic selection in eight bi-parental maize populations under drought stress. Crop Science. 2015;55(1):154-163.
- 40. Rutkoski J, Benson J, Jia Y, Brown-Guedira G, Jannink JL, Sorrells M. Evaluation of genomic prediction methods for Fusarium head blight resistance in wheat. The Plant Genome. 2012;5(2):51-61.
- 41. Spindel J, Begum H, Akdemir D, Virk P, Collard B, Redoña E, McCouch SR. Genomic selection and association mapping in rice (*Oryza sativa*): Effect of trait genetic architecture, training population composition, marker number and statistical model on accuracy of rice genomic selection in elite, tropical rice breeding lines. PLoS Genetics. 2015; 11(2):e1004982.
- 42. Jarquín D, Kocak K, Posadas L, Hyma K, Jedlicka J, Graef G, Lorenz A. Genotyping by sequencing for genomic prediction in a soybean breeding population. BMC Genomics. 2014;15(1):740.
- 43. Slater AT, Cogan NO, Forster JW, Hayes BJ, Daetwyler HD. Improving genetic gain with genomic selection in autotetraploid potato. The Plant Genome. 2016;9(3):1-15.
- Crossa J, Pérez-Rodríguez P, Cuevas J, Montesinos-López O, Jarquín D, de los Campos G, Varshney RK. Genomic selection in plant breeding: methods, models, and perspectives. Trends in Plant Science. 2017;22(11):961-975.
- Zhang F, Wen Y, Guo X. CRISPR/Cas9 for genome editing: Progress, implications and challenges. Human Molecular Genetics. 2014;23(R1):R40-R46.
- 46. Oliva R, Ji C, Atienza-Grande G, Huguet-Tapia JC, Perez-Quintero A, Li T, Yang B. Broad-spectrum resistance to bacterial blight in rice using genome editing. Nature Biotechnology. 2019;37(11):1344-1350.
- 47. Li M, Li X, Zhou Z, Wu P, Fang M, Pan X, Li H. Reassessment of the four yieldrelated genes Gn1a, DEP1, GS3, and IPA1 in rice using a CRISPR/Cas9 system. Frontiers in Plant Science. 2016;7:377.
- 48. Dong OX, Yu S, Jain R, Zhang N, Duong PQ, Butler C, Ronald PC. Marker-free carotenoid-enriched rice generated

through targeted gene insertion using CRISPR-Cas9. Nature Communications. 2020;11(1):1178.

- Wang Y, Cheng X, Shan Q, Zhang Y, Liu J, Gao C, Qiu JL. Simultaneous editing of three homoeoalleles in hexaploid bread wheat confers heritable resistance to powdery mildew. Nature Biotechnology. 2014;32(9):947-951.
- 50. Zhang Y, Liang Z, Zong Y, Wang Y, Liu J, Chen K, Gao C. Efficient and transgenefree genome editing in wheat through transient expression of CRISPR/Cas9 DNA or RNA. Nature Communications. 2016;7(1):12617.
- Shi J, Gao H, Wang H, Lafitte HR, Archibald RL, Yang M, Habben JE. ARGOS8 variants generated by CRISPR-Cas9 improve maize grain yield under field drought stress conditions. Plant Biotechnology Journal. 2017;15(2):207-216.
- 52. Haun W, Coffman A, Clasen BM, Demorest ZL, Lowy A, Ray E, Voytas DF. Improved soybean oil quality by targeted mutagenesis of the fatty acid desaturase 2 gene family. Plant Biotechnology Journal. 2014;12(7):934-940.
- 53. Ito Y, Nishizawa-Yokoi A, Endo M, Mikami M, Toki S. CRISPR/Cas9-mediated mutagenesis of the RIN locus that regulates tomato fruit ripening. Biochemical and Biophysical Research Communications. 2015;467(1):76-82.
- 54. Gao C. Genome engineering for crop improvement and future agriculture. Cell. 2021;184(6): 1621-1635.
- 55. Huang X, Han B. Natural variations and genome-wide association studies in crop plants. Annual Review of Plant Biology. 2014;65:531-551.
- 56. Li H, Peng Z, Yang X, Wang W, Fu J, Wang J, Yan J. Genome-wide association study dissects the genetic architecture of oil biosynthesis in maize kernels. Nature Genetics. 2013;45(1):43-50.
- 57. Chaudhary J, Patil GB, Sonah H, Deshmukh RK, Vuong TD, Valliyodan B, Nguyen HT. Expanding omics resources for improvement of soybean seed composition traits. Frontiers in Plant Science. 2015;6:1021.
- Weckwerth W. Green systems biology— From single genomes, proteomes and metabolomes to ecosystems research and biotechnology. Journal of Proteomics. 2011;75(1):284-305.

- 59. Voss-Fels KP, Cooper M, Hayes BJ. Accelerating crop genetic gains with genomic selection. Theoretical and Applied Genetics. 2019;132(3):669-686.
- Tecle IY, Edwards JD, Menda N, Egesi C, Rabbi IY, Kulakow P, Mueller LA. solGS: A web-based tool for genomic selection. BMC Bioinformatics. 2014;15(1):398.
- 61. Varshney RK, Terauchi R, McCouch SR. Harvesting the promising fruits of genomics: applying genome sequencing technologies to crop breeding. PLoS Biology. 2014;12(6):e1001883.
- 62. Ismail AM, Singh US, Singh S, Dar MH, Mackill DJ. The contribution of submergence-tolerant (Sub1) rice varieties to food security in flood-prone rainfed lowland areas in Asia. Field Crops Research. 2013;152:83-93.
- 63. Beyene Y, Semagn K, Mugo S, Tarekegne A, Babu R, Meisel B, Prasanna BM. Genetic gains in grain yield through genomic selection in eight bi-parental maize populations under drought stress. Crop Science. 2015;55(1):154 -163.
- Cairns JE, Crossa J, Zaidi PH, Grudloyma P, Sanchez C, Araus JL, Atlin GN. Identification of drought, heat, and combined drought and heat tolerant donors in maize. Crop Science. 2013;53(4):1335-1346.
- 65. Steiner B, Buerstmayr M, Michel S, Schweiger W, Lemmens M, Buerstmayr H. Breeding strategies and advances in line selection for Fusarium head blight resistance in wheat. Tropical Plant Pathology. 2017;42(3):165-174.
- 66. Buerstmayr H, Ban T, Anderson JA. QTL mapping and marker-assisted selection for Fusarium head blight resistance in wheat: a review. Plant Breeding. 2009;128(1):1-26.
- 67. Concibido VC, Diers BW, Arelli PR. A decade of QTL mapping for cyst nematode resistance in soybean. Crop Science. 2004;44(4):1121-1131.
- Vuong TD, Sleper DA, Shannon JG, Nguyen HT. Novel quantitative trait loci for broad-based resistance to soybean cyst nematode (*Heterodera glycines Ichinohe*) in soybean PI 567516C. Theoretical and Applied Genetics. 2010;121(7):1253-1266.
- 69. Stall RE, Jones JB, Minsavage GV. Durability of resistance in tomato and pepper to xanthomonads causing bacterial

spot. Annual Review of Phytopathology. 2009;47:265-284.

- Wang H, Hutton SF, Robbins MD, Sim SC, Scott JW, Yang W, Francis DM. Molecular mapping of hypersensitive resistance from tomato 'Hawaii 7981' to Xanthomonas perforans race T3. Phytopathology. 2011; 101(10):1217-1223.
- Varshney RK, Graner A, Sorrells ME. Genomics-assisted breeding for crop improvement. Trends in Plant Science. 2005;10(12):621-630.
- 72. Araus JL, Cairns JE. Field high-throughput phenotyping: the new crop breeding frontier. Trends in Plant Science. 2014; 19(1):52-61.
- 73. Fahlgren N, Gehan MA, Baxter I. Lights, camera, action: High-throughput plant phenotyping is ready for a close-up.

Current Opinion in Plant Biology. 2015; 24:93-99.

- 74. Kang MS, Gauch Jr HG. (Eds.). Genotypeby-environment interaction. CRC press; 1996.
- Hammer G, Cooper M, Tardieu F, Welch S, Walsh B, van Eeuwijk F, Podlich D. Models for navigating biological complexity in breeding improved crop plants. Trends in Plant Science. 2006;11(12):587-593.
- Varshney RK, Ribaut JM, Buckler ES, Tuberosa R, Rafalski JA, Langridge P. Can genomics boost productivity of orphan crops? Nature Biotechnology. 2012; 30(12):1172-1176.
- Ceccarelli S, Grando S. Decentralizedparticipatory plant breeding: an example of demand driven research. Euphytica. 2007; 155(3):349-360.

Disclaimer/Publisher's Note: The statements, opinions and data contained in all publications are solely those of the individual author(s) and contributor(s) and not of the publisher and/or the editor(s). This publisher and/or the editor(s) disclaim responsibility for any injury to people or property resulting from any ideas, methods, instructions or products referred to in the content.

© Copyright (2024): Author(s). The licensee is the journal publisher. This is an Open Access article distributed under the terms of the Creative Commons Attribution License (http://creativecommons.org/licenses/by/4.0), which permits unrestricted use, distribution, and reproduction in any medium, provided the original work is properly cited.

Peer-review history: The peer review history for this paper can be accessed here: https://prh.ikprress.org/review-history/12407